ILF GBP LIQUIDITY PLUS FUND

30 April 2024

FUND OBJECTIVE

The Fund aims to provide investors with income together with stability of capital by investing in money market instruments and short-term fixed income and variable rate bonds

FUND SUMMARY

- Actively managed to aim to deliver security, liquidity and attractive cash yields
- Daily liquidity
- Aims to add value through access to a wide range of money market securities
- Rigorous, disciplined investment process aiming to deliver precision and diversification
- Fitch rated AAAf/S1



FUND FACTS

Fund size: £2.2bn

Inception date: 14 December 2004

Benchmark: SONIA

Fund manager: Chris Brown

SHARE CLASS PERFORMANCE (%) - All performance is annualised

	1 month	3	months	1 year		3	years (pa)	5 ye	5 years (pa)		10 years (pa)	
Fund	5.49		5.96	5.69			2.69		1.94		1.39	
Benchmark	5.33		5.33	5.19			2.63	1.70		1.07		
	Calendar year returns						12-month rolling returns					
	2023	2022	2021	2020	2019		2023- 2024	2022- 2023	2021- 2022	2020- 2021	2019- 2020	
Fund	5.19	0.86	0.24	0.80	1.24	-	5.69	2.38	0.09	0.95	0.69	
Benchmark	4.72	1.42	0.06	0.20	0.68		5.19	2.57	0.19	0.04	0.61	

Source: Insight Investment and Rimes. All performance is annualised. Fund performance is unit price performance and is calculated in Sterling as total return, including reinvested income, gross of fees and expenses. Benchmark performance shown is for SONIA (previously 3-month GBP LIBID until 1st October 2020).Past performance is not indicative of future results. Investment in any strategy involves a risk of loss which may partly be due to exchange rate fluctuations. Any gross of fees performance does not include fees and charges and these can have a material detrimental effect on the performance of an investment. Please note: data is provisional and may change. Investors must read all performance information alongside the full performance information in the KIID.

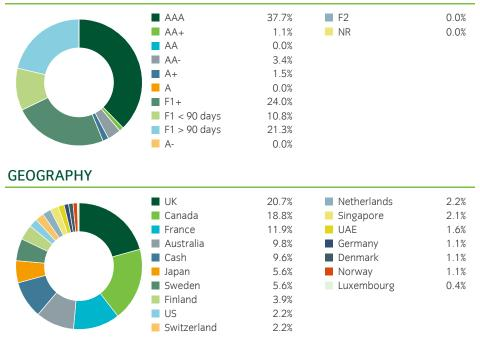
FUND MANAGER COMMENTS

Annual inflation declined from 3.4% in February to 3.2% in March. The Manufacturing Purchasing Managers' Index fell from 50.3 in March to 49.1 in April. The Services Purchasing Managers' Index increased from 53.1 in March to 55.0 in April. Retail sales increased by 0.8% year-on-year in March. In markets, SONIA remained unchanged at 5.19%, the 2-year gilt yield rose from 4.16% to 4.42% and the 5-year gilt yield increased from 3.82% to 4.18%. We bought certificates of deposit and commercial paper from First Abu Dhabi Bank, Barclays and BPCE. The weighted average maturity of the Fund was 83 days at the end of March and 89 days at the end of April.

FUND CHARACTERISTICS

	Fund
Yield (gross) (%)	5.57
Weighted average maturity (days)	89.0
Weighted average life (years)	1.3

CREDIT RATING



TECHNICAL DETAILS

Legal structure: Open Ended Investment Company (UCITS)

Domicile: Ireland

Share class currencies: Sterling, Euro

Dealing frequency: Daily, 4pm (Irish time) 2 days prior to relevant dealing day

Settlement period: ⊺

Pricing method: NAV

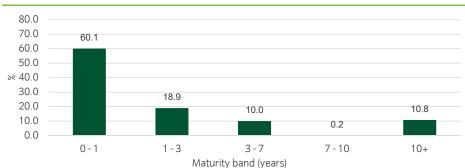
Scheme: Insight Liquidity Funds plc

Depositary: Northern Trust Fiduciary Services (Ireland) Limited

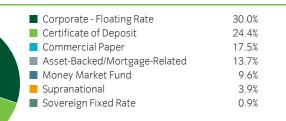
Administrator: Northern Trust International Fund Administration Services (Ireland) Limited

Ongoing charges: 0.30% (represented by share class 4 Accumulation, other share classes are available)

MATURITY PROFILE



FUND ALLOCATION



www.insightinvestment.com

This document is not a contractually binding document and does not constitute legal, tax, or investment advice. It must not be used for the purposes of an offer or solicitation to anyone in any jurisdiction. Prospective investors are referred to the Fund's' prospectus and Key Investor Information Document (KIID) for a full list of applicable risks, investor rights, KIID risk profile, financial and non-financial investment terms. The latest Report & Accounts, Prospectus and the KIID can be found at www.insightinvestment.com within the Tools and Resources: Fund literature and Prices section. Investors are urged to consult their own advisers on the implications of making any investment. Do not base any final investment decisions on this document alone. Portfolio holdings are subject to change, for information only and are not investment recommendations. Unless otherwise stated, the source of information and any view and opinions are those of Insight Investment. In Austria, the current Prospectus and the KIID are available free of charge from Société Générale, Vienna Branch, Prinz-Eugen-Straße 32, A-1040 Wien. In Germany, the KIID, prospectus, articles and latest annual report are available free of charge in hardcopy from the paying agent, Société Générale, Zweigniederlassung Frankfurt, Mainzer Landstraße 36, D-60325 Frankfurt. In Luxembourg, the KIID, prospectus, articles and latest annual report are available free of charge from the paying agent, State Street Bank Luxembourg S.A, 47-49 avenue J F Kennedy, L-1855 Luxembourg. In Sweden, the KIID, prospectus, articles and latest annual report are available free of charge from the paying agent, Skandinaviska Enskilda Banken AB (publ), Global Transaction Services, ST MH1, SE – 106 40 Stockholm. In Switzerland, the KIID, prospectus, articles and latest annual report are available free of charge from Carnegie Fund Services S.A., 11, rue du Général-Dufour, 1204 Geneva. Issued by Insight Investment Funds Management Limited (IIFML), 160 Queen Victoria Street, London EC4V 4LA. In France, the KIID, prospectus, articles and latest annual report are available free of charge from Société Générale, Tour Granite, 75886, Paris, Cedex 18. Registered in England No. 01835691. IIFML is authorised and regulated in the UK by the Financial Conduct Authority.