FOR PROFESSIONAL INVESTORS ONLY. FOR A FULL LIST OF APPLICABLE RISKS, INVESTORS SHOULD REFER TO THE PROSPECTUS OR OTHER OFFERING DOCUMENTS.

# SECURED FINANCE FUND



31 May 2023

#### **FUND OBJECTIVE**

The Fund seeks to produce an annual interest based return

#### **FUND SUMMARY**

- Invests primarily in debt, loan and structured financial instruments including assetbacked securities (ABS), collateralised loan obligations (CLOs) and securities that give exposure to supply chain finance
- Seeks to add value through investment in both public and private secured finance markets and may have exposure to sub-investment grade investments
- Rigorous, disciplined and proven investment process bringing together the best ideas from Insight's dedicated Secured Finance Team

## **FUND FACTS**

Fund size: £1.2bn

Inception date: 31 March 2015

Benchmark: SONIA

**Fund managers:** Shaheer Guirguis, Jason Cameron, Jeremy Deacon

Target return: Outperform benchmark by 4% pa (before tax, fees and charges) over rolling three year periods. However, a positive return is not guaranteed and a capital loss may occur.

## SHARE CLASS PERFORMANCE (%)

	1 month	3	months	1 year		3 )	3 years (pa)		5 years (pa)		Since inception (pa)	
Fund	0.65		1.75	4.84			5.73	3	3.33 4.0		08	
Benchmark	0.37		1.07	2.88			1.06		0.94	0.76		
	Calend	Calendar year returns					12-month rolling returns					
	2022	2021	2020	2019	2018		2022- 2023	2021- 2022	2020- 2021	2019- 2020	2018- 2019	
Fund	0.52	5.83	0.37	5.20	2.59		4.84	1.91	10.61	-3.15	2.89	
Benchmark	1.42	0.06	0.29	0.80	0.72		2.88	0.27	0.07	0.70	0.82	

Source: Insight Investment and Rimes. Fund performance is shown for share class A  $\pounds$  Acc and is calculated as total return, including reinvested income, gross of fees and expenses. Gross of fees performance results do not reflect the deduction of charges, which will reduce investors' returns. Benchmark performance shown is for SONIA (previously benchmarked against 3-Month GBP LIBOR until 31st December 2020). Performance for periods over one year is annualised. Past performance is not a guide to future performance. The value of investments and any income from them will fluctuate and is not guaranteed (this may be partly due to exchange rate fluctuations). Investors may not get back the full amount invested.

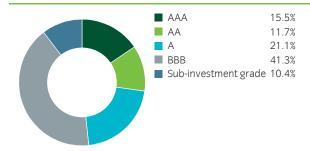
## **FUND CHARACTERISTICS**

	Fund
Yield (%)	9.18
Weighted average life (years)	2.3
Weighted Average Discount Margin (Assets) vs Sonia (bp)	562
Weighted Average Discount Margin (Fund) vs Sonia (bp)	475

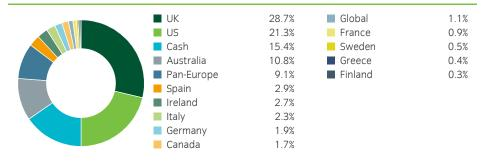
#### **FUND MANAGER COMMENTS**

The Fund outperformed its cash benchmark in May. Risk assets performed poorly over the month, due to US debt ceiling negotiations, rate rises, concerns over US regional banks and signs of a slowing global economy. European structured credit continued to perform well, owing to strong technical and fundamental underpinnings that are expected to last, except for modest credit deterioration stemming from the lagged effects of recent rate rises. May saw strong issuance, with major UK banks returning to the market. In contrast, US structured credit was more mixed. Over the month, prime and subprime automotive loans, fleet lease, floorplan and private student loan spreads tightened, but unsecured consumer, automotive lease and rental car spreads widened. Delinquencies increased across all consumer sectors. May was quiet on the lending side. During the month, there were no notable contributors to performance. We were opportunistic in our purchases.

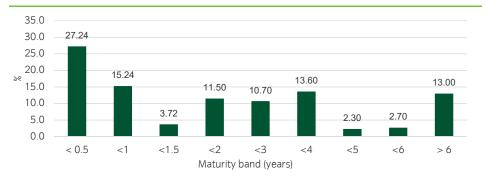
#### **CREDIT RATING**



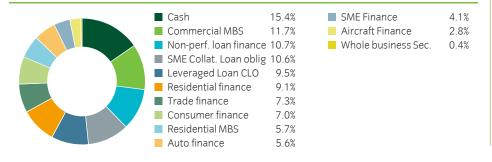
#### **GEOGRAPHY**



#### **MATURITY PROFILE**



#### **FUND ALLOCATION**



#### **TECHNICAL DETAILS**

**Legal structure**: Qualifying Investor Alternative Investment Fund (QIAIF)

Domicile: Ireland

Share class currencies: Sterling, Euro

**Dealing frequency:** Subscriptions: Monthly - last business day of calendar month by 5pm (Irish Time), Redemptions: Quarterly - last business day of quarter by 5pm (Irish Time)

**Settlement period:** Purchases: T+4, Redemptions: T+15

**Pricing method:** NAV per Share, which may be subject to an adjustment based on the single swing price

adjustment mechanism, as disclosed in the Prospectus

Scheme: LDI Solutions Plus ICAV

**Depositary:** Northern Trust Fiduciary Services (Ireland) Limited

**Administrator:** Northern Trust International Fund Administration Services (Ireland) Limited

Ongoing charges: 0.61% (represented by share class B Euro Accumulation, other share classes are available)



The information in this document is general in nature and does not constitute legal, tax, or investment advice. This document may not be used for the purposes of an offer or solicitation to anyone in any jurisdiction in which such offer or solicitation is not authorised or to any person to whom it is unlawful to make such offer or solicitation. Investors are urged to consult their own advisers on the implications of making an investment in, and holding or disposing of shares in the Fund. Portfolio holdings are subject to change, for information only and are not investment recommendations.

- Any losses in the fund will be borne solely by investors in the fund and not by BNY Mellon (including its affiliates); therefore BNY
  Mellon's losses in the fund will be limited to losses attributable to the ownership interests in the fund held by BNY Mellon and any
  affiliate in its capacity as an investor in the fund or as beneficiary of a restricted profit interest held by BNY Mellon or any affiliate.
- Ownership interests in the fund are not insured by the FDIC, are not deposits, obligations of, or endorsed or guaranteed in any way, by BNY Mellon. Neither BNY Mellon nor any of its controlled affiliates (which includes the fund's general manager/ managing partner/ investment adviser), may directly or indirectly, guarantee, assume, or otherwise insure the obligations or performance of the fund or of any other covered fund in which the fund invests.
- Investors should read the fund's offering documents before investing in the fund. Information about the role of BNY Mellon, its controlled affiliates, and their employees in sponsoring or providing services to the fund are described in the Volcker Rule section of the offering documents.

Issued by Insight Investment Funds Management Limited, 160 Queen Victoria Street, London EC4V 4LA. Registered in England No. 01835691. Insight Investment Funds Management Limited is authorised and regulated in the UK by the Financial Conduct Authority.