FOR PROFESSIONAL INVESTORS ONLY. FOR A FULL LIST OF APPLICABLE RISKS, INVESTORS SHOULD REFER TO THE PROSPECTUS OR OTHER OFFERING DOCUMENTS.

# SECURED FINANCE II FUND



31 December 2023

#### **FUND OBJECTIVE**

The Fund seeks to produce an annual interest based return

#### **FUND SUMMARY**

- Invests primarily in structured credit assets secured by residential and consumer, commercial real estate and secured corporate debt collateral
- Seeks to add value through investment in an investment grade portfolio of public and private debt markets
- Rigorous, disciplined and proven investment process bringing together the best ideas from Insight's dedicated Secured Finance Team

## **FUND FACTS**

Fund size: £636.7m

Inception date: 19 June 2018

Benchmark: SONIA

**Fund managers:** Shaheer Guirguis, Jason Cameron, Jeremy Deacon

Target return: Outperform benchmark by 4% pa (before tax, fees and charges) over rolling three year periods. However, a positive return is not guaranteed and a capital loss may occur.

### SHARE CLASS PERFORMANCE (%) (A £ Acc share class)

	1 month	1 month 3 months		1 year 3		3	years (pa)	5 ye	5 years (pa)		Since inception (pa)	
Fund	0.74		2.81	9.84			4.82	4	4.13	3.85		
Benchmark	0.45	45 1.33		4.77			2.06	1.45		1.39		
	Calendar year returns						12-month rolling returns					
	2023	2022	2021	2020	2019		2022- 2023	2021- 2022	2020- 2021	2019- 2020	2018- 2019	
Fund	9.84	0.03	4.81	0.72	5.54		9.84	0.03	4.81	0.72	5.54	
Benchmark	4.77	1.42	0.06	0.29	0.80		4.77	1.42	0.06	0.29	0.80	

Source: Insight Investment and Rimes. Fund performance is shown for share class A  $\pounds$  Acc and is calculated as total return, including reinvested income, gross of fees and expenses. Gross of fees performance results do not reflect the deduction of charges, which will reduce investors' returns. Benchmark performance shown is for SONIA (previously benchmarked against 3-Month GBP LIBOR until 31st December 2020). Performance for periods over one year is annualised. Past performance is not a guide to future performance. The value of investments and any income from them will fluctuate and is not guaranteed (this may be partly due to exchange rate fluctuations). Investors may not get back the full amount invested.

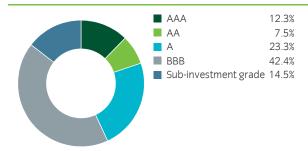
# FUND CHARACTERISTICS

	Fund
Yield (%)	10.65
Weighted average life (years)	2.8
Weighted Average Discount Margin (Assets) vs Sonia (bp)	618
Weighted Average Discount Margin (Fund) vs Sonia (bp)	546

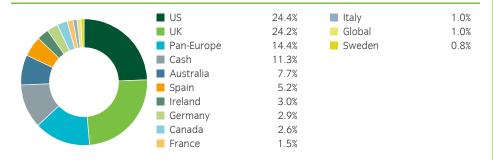
#### **FUND MANAGER COMMENTS**

The Fund outperformed its cash benchmark in December. Risk assets rallied on hopes of a soft landing and rate cuts in 2024. European structured credit performed well. Higher beta classes outperformed again. However, the senior market also posted strong gains. Investor demand outweighed thin supply, aiding the technical backdrop. It was a quiet month for issuance, in line with the seasonal pattern, albeit the January pipeline is expected to be healthy. US structured credit posted gains, against limited supply and very strong demand in secondary markets. Higher beta sectors, including commercial mortgage-backed securities, outperformed, as concerns around financing costs subsided. December was quiet on the lending side. Performance was broad-based, with collateralised loan obligations contributing to carry. Our outlook for asset-backed securities remains positive, due to robust technicals, dovish central bank signals and attractive valuations relative to corporate credit.

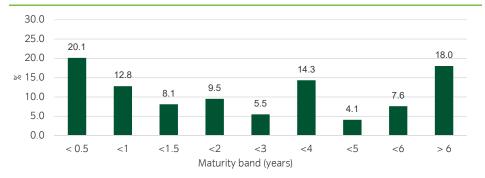
#### **CREDIT RATING**



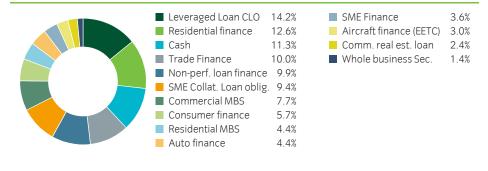
# **GEOGRAPHY**



#### **MATURITY PROFILE**



#### **FUND ALLOCATION**



#### **TECHNICAL DETAILS**

**Legal structure**: Qualifying Investor Alternative Investment Fund (QIAIF)

Domicile: Ireland

**Share class currencies:** Sterling, Euro, US dollar, Japanese yen

**Dealing frequency:** For subscriptions, last Business Day (London) of each calendar month;

For redemptions, last Business Day (London) of each calendar quarter

**Settlement period:** Purchases: T+4, Redemptions: T+15

**Pricing method:** NAV per Share, which may be subject to an adjustment based on the single swing price

adjustment mechanism, as disclosed in the Prospectus

Scheme: LDI Solutions Plus ICAV

**Depositary:** Northern Trust Fiduciary Services (Ireland) Limited

**Administrator:** Northern Trust International Fund Administration Services (Ireland) Limited

Ongoing charges: 0.57% (represented by share class B Sterling Accumulation, other share classes are available)



www.insightinvestment.com

The information in this document is general in nature and does not constitute legal, tax, or investment advice. This document may not be used for the purposes of an offer or solicitation to anyone in any jurisdiction in which such offer or solicitation is not authorised or to any person to whom it is unlawful to make such offer or solicitation. Investors are urged to consult their own advisers on the implications of making an investment in, and holding or disposing of shares in the Fund. Portfolio holdings are subject to change, for information only and are not investment recommendations.

- Any losses in the fund will be borne solely by investors in the fund and not by BNY Mellon (including its affiliates); therefore BNY
  Mellon's losses in the fund will be limited to losses attributable to the ownership interests in the fund held by BNY Mellon and any
  affiliate in its capacity as an investor in the fund or as beneficiary of a restricted profit interest held by BNY Mellon or any affiliate.
- Ownership interests in the fund are not insured by the FDIC, are not deposits, obligations of, or endorsed or guaranteed in any way, by BNY Mellon. Neither BNY Mellon nor any of its controlled affiliates (which includes the fund's general manager/ managing partner/ investment adviser), may directly or indirectly, guarantee, assume, or otherwise insure the obligations or performance of the fund or of any other covered fund in which the fund invests.
- Investors should read the fund's offering documents before investing in the fund. Information about the role of BNY Mellon, its controlled affiliates, and their employees in sponsoring or providing services to the fund are described in the Volcker Rule section of the offering documents.

Issued by Insight Investment Funds Management Limited, 160 Queen Victoria Street, London EC4V 4LA. Registered in England No. 01835691. Insight Investment Funds Management Limited is authorised and regulated in the UK by the Financial Conduct Authority.