FOR PROFESSIONAL INVESTORS ONLY. FOR A FULL LIST OF APPLICABLE RISKS, INVESTORS SHOULD REFER TO THE PROSPECTUS OR OTHER OFFERING DOCUMENTS.

ILF USD LIQUIDITY FUND



30 November 2023

FUND OBJECTIVE

The Fund is a short-term money market fund which aims to provide investors with stability of capital and daily liquidity. In addition it seeks to offer an income comparable to short-term US dollar interest rates

FUND SUMMARY

- Actively managed to aim to deliver security, liquidity and attractive cash yields
- Daily liquidity
- Aims to add value through access to a wide range of money market securities
- Rigorous, disciplined investment process aiming to deliver precision and diversification
- S&P rated AAAm, Fitch rated AAAmmf, IMMFA Member
- Qualifying Money Market Fund (QMMF) for regulated Client Money. Investors should make their own independent determination as to whether the Fund meets the QMMF criteria before investing
- Sustainable Finance Disclosure Regulation (SFDR): Article 8

SHARE CLASS PERFORMANCE (%) - All performance is annualised

| | 1 month | 1 month 3 months | | 1 year | | 3 | years (pa) | 5 y | 5 years (pa) | | 10 years (pa) | |
|-----------|-----------------------|------------------|------|--------|------|---|--------------------------|---------------|---------------|---------------|---------------|--|
| Fund | 5.56 | | 5.69 | 5.17 | | | 2.18 | | 1.93 | 1.35 | | |
| Benchmark | 5.28 | | 5.40 | 4.97 | | | 2.07 | 1.77 | | 1.19 | | |
| | Calendar year returns | | | | | | 12-month rolling returns | | | | | |
| | 2022 | 2021 | 2020 | 2019 | 2018 | | 2022- 2023 | 2021- 2022 | 2020- 2021 | 2019- 2020 | 2018- 2019 | |
| Fund | 1.70 | 0.09 | 0.55 | 2.36 | 2.02 | | 5.17 | 1.36 | 0.09 | 0.70 | 2.41 | |
| Benchmark | 1.45 | 0.08 | 0.35 | 2.11 | 1.83 | | 4.97 | 1.22 | 0.08 | 0.47 | 2.17 | |

Source: Insight Investment and Rimes. All performance is annualised. Fund performance is shown for share class 3 and is calculated in US dollars as total return, including reinvested income, gross of fees and expenses. Gross of fees performance results do not reflect the deduction of charges, which will reduce investors' returns. Benchmark performance shown is for EFFR (previously 7-day USD LIBID until 1st October 2020). Past performance is not a guide to future performance. Please note the value of investments and any income from them will fluctuate and is not guaranteed (this may be partly due to exchange rate fluctuations). Investors may not get back the full amount invested. Please note: data is provisional and may change. Investors must read all performance information alongside the full performance information in the KIID.

FUND MANAGER COMMENTS

US annual inflation declined to 3.2% in October from 3.7% in September as energy costs fell by 4.5% year on year. The US Federal Reserve maintained the target range for the fed funds rate at 5.25-5.50% at its November meeting. The US economy expanded an at annualised rate of 5.2% in the third quarter. The manufacturing purchasing managers' index declined from 50.0 in October to 49.4 in November. In markets, the Secured Overnight Financing Rate declined from 5.35% to 5.33%. While the inflation outlook appears positive and markets are pricing no further rate hikes, selective term investments are being sought, especially over year end. At the same time positioning will focus on upcoming central bank meetings. The weighted average maturity of the Fund was 21 days at the end of October and 18 days at the end of November.

FUND FACTS

Fund size: \$1.0bn

Inception date: 21 March 2005

Benchmark: Effective Federal Funds Rate

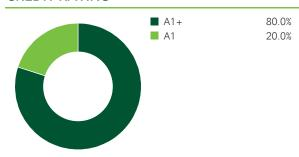
(EFFR)

Fund managers: Chris Brown, Patrick Goodall, Jamie Freshwater

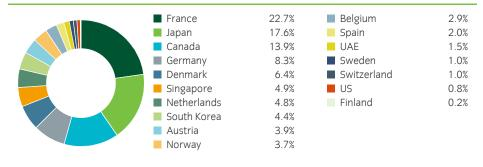
FUND CHARACTERISTICS

| | Fund |
|----------------------------------|------|
| Yield (gross) (%) | 5.50 |
| Weighted average maturity (days) | 18.2 |
| Weighted average life (days) | 18.2 |

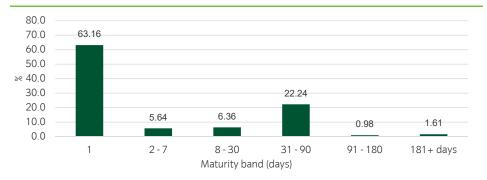
CREDIT RATING



GEOGRAPHY



MATURITY PROFILE



FUND ALLOCATION



TECHNICAL DETAILS

Legal structure: Open Ended Investment Company (UCITS)

Domicile: Ireland

Share class currencies: US Dollar

Dealing frequency: Daily, 2pm (Irish time)

Settlement period: T

Pricing method: LVNAV;

Dealing price is NAV on previous Dealing Day

(T-1)

Scheme: Insight Liquidity Funds plc

Depositary: Northern Trust Fiduciary Services (Ireland) Limited

Administrator: Northern Trust International Fund Administration Services (Ireland) Limited

Ongoing charges: 0.25% (represented by share class 4 Accumulation, other share classes are available)



This document is not a contractually binding document and does not constitute legal, tax, or investment advice. It must not be used for the purposes of an offer or solicitation to anyone in any jurisdiction. Prospective investors are referred to the Fund's' prospectus and Key Investor Information Document (KIID) for a full list of applicable risks, investor rights, KIID risk profile, financial and non-financial investment terms. The latest Report & Accounts, Prospectus and the KIID can be found at www.insightinvestment.com within the Tools and Resources: Fund literature and Prices section. Investors are urged to consult their own advisers on the implications of making any investment. Do not base any final investment decisions on this document alone. Portfolio holdings are subject to change, for information only and are not investment recommendations. Unless otherwise stated, the source of information and any view and opinions are those of Insight Investment. In Austria, the current Prospectus and the KIID are available free of charge from Société Générale, Vienna Branch, Prinz-Eugen-Straße 32, A-1040 Wien. In Germany, the KIID, prospectus, articles and latest annual report are available free of charge in hardcopy from the paying agent, Société Générale, Zweigniederlassung Frankfurt, Mainzer Landstraße 36, D-60325 Frankfurt. In Luxembourg, the KIID, prospectus, articles and latest annual report are available free of charge from the paying agent, State Street Bank Luxembourg S.A, 47-49 avenue J F Kennedy, L-1855 Luxembourg. In Sweden, the KIID, prospectus, articles and latest annual report are available free of charge from the paying agent, Skandinaviska Enskilda Banken AB (publ), Global Transaction Services, ST MH1, SE - 106 40 Stockholm. In Switzerland, the KIID, prospectus, articles and latest annual report are available free of charge from Carnegie Fund Services S.A., 11, rue du Général-Dufour, 1204 Geneva. Issued by Insight Investment Funds Management Limited (IIFML), 160 Queen Victoria Street, London EC4V 4LA. In France, the KIID, prospectus, articles and latest annual report are available free of charge from Société Générale, Tour Granite, 75886, Paris, Cedex 18. Registered in England No. 01835691. IIFML is authorised and regulated in the UK by the Financial Conduct Authority.